

July 17th, 2018

Dear Valued Customer,

#### [Notice] Change of Assembly factory for QFP (Quad Flat Package)

First of all, we would like to take this opportunity to thank you for the excellent business relationship between the two companies and we look forward to a successful ongoing partnership in the future.

Our limited assembly capacity causes some delivery problems in recent high demand situations. To improve such situations, we'd like to change our assembly process for some QFP(Quad Flat Package) products to our contracted assembly factory having more capacity. We have enough experiences to utilize the factory, so we judged to keep the same quality level with the current. The detail information is referred to the attached documents. We appreciate your understanding and cooperation.

#### 1. Change of Assembly factory

Current location: Singapore Epson Industrial Pte Ltd. (SEP)

New location: Advanced Semiconductor Engineering, Inc. Chung-Li (ASECL)

#### 2. Material and Specification change

There is no specification change in your operation, though mold resin, lead frame and thickness of IC chip are changed to follow the contracted factory's standard. The detail information is referred to the attached documents.

#### 3. Objective parts:

Please refer to the attached documents.

#### 4. Schedule:

The products assembled in the contracted factory will be shipped after December 2018 onwards. Concrete schedule will be defined by order volume and WIP status, and it will be informed by our sales representatives.



5. Last order information:

Effective last order date: 26<sup>th</sup> December, 2018

Last shipment date:

30<sup>th</sup> June, 2019

\*It's appreciated to receive your requests or inquiries about this change by 28th September, 2018.

Sincerely yours

Hiroshi Ota

General Manager of IC Sales Department

Device Sales & Marketing Department

SEIKO EPSON CORPORATION



# Package Product Assembly Plant & Material Change

```
Model;
S1C17W**F series / S1C8F626F series
Package;
QFP15-100pin (P-LQFP100-1414-0.50)
TQFP15-128pin (P-TQFP128-1414-0.40)
QFP21-176pin (P-LQFP176-2424-0.50)
QFP21-216pin (P-LQFP216-2424-0.40)
```

SEIKO EPSON CORPORATION
Microdevices Operations Division

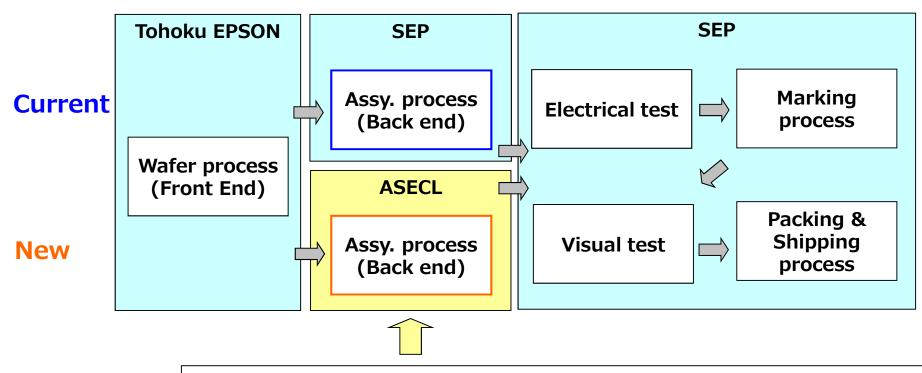
#### **Table of contents**



- Description of Change Production Site / Flow Changing points
- ◆ Verification Verification Results of Changing points /Concerns Reliability Test Results of EC parts List of Product Comparisons
- ◆ Summary of Verification Results
- ◆ Appendix
   Outline of our subcontractor
   Volume of Business for Epson

# **Description of Change: Production Site / Flow**





·Assembly process (plant) change Wafer process, Test process, Marking process, Shipping process: no change

SEP: Singapore Epson Industrial Pte Ltd.

ASECL: Advanced Semiconductor Engineering, Inc. Chung-Li

# **Description of Change: Changing points**



P-LQFP type package; QFP15-100pin, QFP21-176pin, QFP21-216pin

Item	Current	New	Changing point	Reason
Lead frame	Cu frame	Cu frame	Dimension	Take standard lead-frame at subcontractor
Mold Compound	CV8000series Flammability: UL-94 V-0 Halogen free	EME-G600series Flammability: UL-94 V-0 Halogen free	Material	Take standard mold compound at subcontractor
IC Chip Thickness	400um	300um	Thickness	Take standard thickness and process condition at subcontractor

- These are their standard materials of our subcontractor.
- •Our subcontractor has produced over 1000Mpcs in this condition as their standard since 2009.

# **Description of Change: Changing points**



P-TQFP type package; TQFP15-128pin

Item	Current	New	Changing point	Reason
Lead frame	Cu frame	Cu frame	Dimension	Take standard lead-frame at subcontractor
Mold Compound	CV8000series Flammability: UL-94 V-0 Halogen free	EME-G600series Flammability: UL-94 V-0 Halogen free	Material	Take standard mold compound at subcontractor
IC Chip Thickness	300um	178um	Thickness	Take standard thickness and process condition at subcontractor

- ·These are their standard materials of our subcontractor.
- •Our subcontractor has produced over 1000Mpcs in this condition as their standard since 2009.

#### **Verification: Verification Results of Changing points / Concerns**



Item	Changing points	Concerns	Verification item	Result
		Dimensions /Tolerance	Dimensions data	Pass
Lead frame	Dimension	Lead strength	Lead strength test	Pass
		Solderbility	Solderbility test	Pass
Mold Compound	Material	Reliability	Reliability test	Pass
IC Chip Thickness	Thickness	Reliability	Reliability test	Pass

<sup>•</sup>We evaluated each verification items. Any problem was not found in our evaluation.

# Verification: Reliability Test Results of EC parts EPSON EXCEED YOUR VISION



Test Item	Test Condition	Sample size	Test Duration	Failure Count	Judge ment
High Temp with Bias Test	125℃, Absolute Maximum Rating Voltage	135	1,000 H	0	Pass
High Temp and High Humidity with Bias Test	85℃, 85%RH, Absolute Maximum Rating Voltage	135	1,000 H	0	Pass
High Temp storage Test	Ta=150℃	45	1,000 H	0	Pass
Temp cycle Test	-65℃~150℃ each more than 10 minute	45	200 cyc.	0	Pass
Pressure cooker Test	Ta=121℃, 100% 2.0E5 Pa	45	200 H	0	Pass
Resistance to soldering heat Test	Pre-Conditioning → Reflow 265°C	45	3 Times	0	Pass
Lead strength (Pull)	Tension 2.5N, 30sec	22	1 Time	0	Pass
Lead strength (Bending)	Bend 30°	22	2 Times	0	Pass
Solderability1	Steam aging 4h → Solder dipping 245°C, 5sec	22	1 Time	0	Pass
Solderability2	150°C,16h → Solder dipping 245°C, 5sec	22	1 Time	0	Pass

<sup>·</sup>We judged that the Engineering change had no problem, based on the test result performed in the same condition as our current parts.

# **Verification: List of Product Comparisons**



Item	Contents	Page
Comparison of Appearance	Package Appearance (Our general product) QFP15-100pin QFP21-176pin	P9 P10
Comparison of External dimension	Measurement points of dimension (drawing) Measurement result of external dimension QFP15-100pin TQFP15-128pin QFP21-176pin QFP21-216pin	P11 P12 P13 P14 P15
Comparison of Lead frame	X-ray photo (Our general product) QFP15-100pin QFP21-176pin	P16 P17

<sup>•</sup>Comparison data and photo are shown on each page. As a typical photo, we explain with our general products.

# **Verification: Comparison of Appearance**



P-LQFP100-1414-0.50 (QFP15-100pin)

Current (Singapore EPSON) New (ASECL)

- •Though external appearance is different at Index mark, there are no change of external dimension and its tolerance.
- •The product marking is no change of a font style and a marking design.

# **Verification: Comparison of Appearance**



P-LQFP176-2424-0.50 (QFP21-176pin)

Current (Singapore EPSON) New (ASECL)

- •The difference in appearance is as follows.

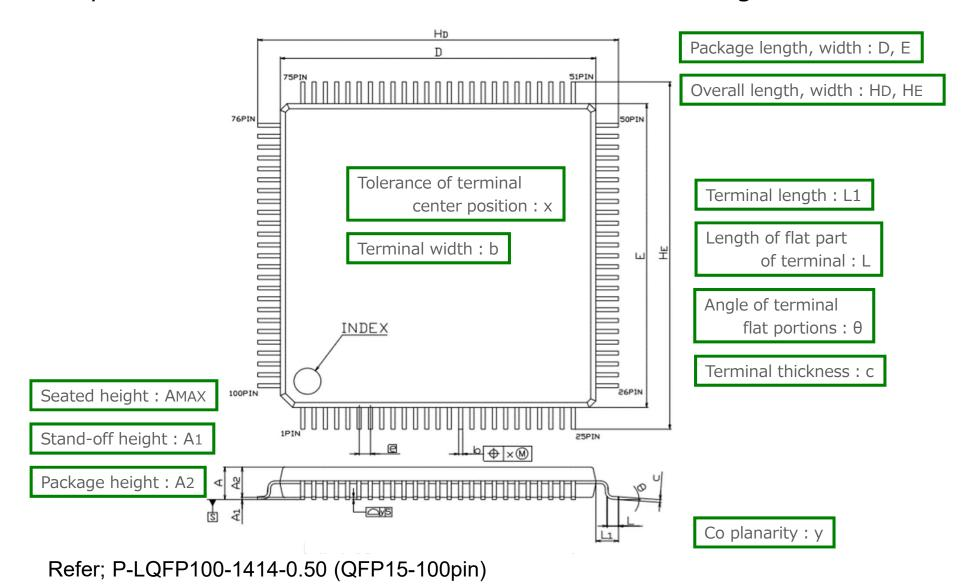
  Index mark shape / Ejector pin location and size

  There are no change of external dimension and its tolerance.
- •The product marking is no change of a font style and a marking design.

#### **Verification: External Dimension**



Comparison of each dimension before / after the change.





P-LQFP100-1414-0.50 (QFP15-100pin)

Item / Spec.		Current (Singa	pore EPSON)	New (A	SECL)
		Average	Cpk	Average	Cpk
Е	14±0.1	14.020	6.92	14.011	5.78
D	14±0.1	14.021	2.34	14.010	9.79
HE	16±0.4	15.976	4.82	15.976	17.76
HD	16±0.4	15.993	8.01	15.993	11.61
Амах	Max 1.7	1.548	7.59	1.523	7.33
A1	0.1±0.1	0.110	3.63	0.106	2.73
A2	1.4±0.1	1.399	3.72	1.390	4.71
b	0.17~0.27	0.187	2.65	0.194	4.63
С	0.09~0.2	0.143	6.96	0.143	15.06
θ	0~10°	7.262	10.15	7.022	3.52
L	0.3~0.75	0.582	7.97	0.567	8.48
L1	1±0.2	0.984	19.97	0.990	4.79
Х	Max 0.08	0.001	9.49	0.003	17.97
У	Max 0.08	0.035	5.68	0.025	2.87

<sup>·</sup>Judged no problem, because measurement data of each dimension shows over Cpk1.67.



P-TQFP128-1414-0.40 (TQFP15-128pin)

Current (Singapore EPSON) New (ASECL)					CECL)
Item / Spec.		Current (Singapore LPSON)		New (ASECL)	
		Average	Cpk	Average	Cpk
Е	14±0.1	14.033	3.54	13.988	3.32
D	14±0.1	14.032	5.54	13.983	3.88
HE	16±0.4	16.004	30.62	16.008	22.56
HD	16±0.4	16.007	15.10	16.004	37.91
Амах	Max 1.2	1.181	10.97	1.147	11.82
A1	0.1±0.1	0.101	5.41	0.071	2.40
A2	1.0±0.1	1.007	11.83	1.003	6.89
b	0.13~0.23	0.168	2.90	0.167	2.37
С	0.09~0.2	0.140	10.74	0.142	11.88
θ	0~10°	4.6°	3.29	3.4°	2.49
L	0.3~0.75	0.500	2.82	0.501	3.58
L1	1±0.2	0.990	5.23	1.008	3.83
Х	Max 0.08	0.007	4.17	0.002	17.13
У	Max 0.08	0.026	2.63	0.027	2.09

<sup>·</sup>Judged no problem, because measurement data of each dimension shows over Cpk1.67.



P-LQFP176-2424-0.50 (QFP21-176pin)

Item / Spec.		Current (Singapore EPSON)		New (ASECL)	
		Average	Cpk	Average	Cpk
Е	24±0.1	24.014	2.40	23.999	2.03
D	24±0.1	24.016	4.80	23.993	1.79
HE	26±0.4	26.018	7.71	26.017	6.90
HD	26±0.4	26.020	7.76	26.019	8.44
Амах	Max 1.7	1.556	3.40	1.560	3.84
A1	0.1±0.1	0.090	10.05	0.093	3.56
A2	1.4±0.1	1.419	4.86	1.397	7.62
b	0.17~0.27	0.199	2.73	0.208	5.56
С	0.09~0.2	0.149	10.96	0.141	29.51
θ	0~10°	5.3°	1.85	4.6°	2.01
L	0.3~0.75	0.557	3.23	0.521	3.52
L1	1±0.2	1.004	2.31	1.012	2.31
Х	Max 0.08	0.004	8.17	0.002	15.10
У	Max 0.08	0.026	3.74	0.026	9.22

<sup>·</sup>Judged no problem, because measurement data of each dimension shows over Cpk1.67.



P-LQFP216-2424-0.40 (QFP21-216pin)

Item / Spec.		Current (Singa	apore EPSON)	New (A	SECL)
		Average	Cpk	Average	Cpk
Е	24±0.1	23.996	3.48	23.976	3.46
D	24±0.1	23.995	4.03	23.975	3.52
HE	26±0.4	26.042	33.42	26.000	24.53
HD	26±0.4	26.044	24.15	26.007	16.06
Амах	Max 1.7	1.540	4.35	1.567	5.09
A1	0.1±0.1	0.090	4.68	0.094	11.28
A2	1.4±0.1	1.416	17.67	1.396	13.38
b	0.13~0.27	0.163	2.93	0.171	4.02
С	0.09~0.2	0.146	6.58	0.141	18.95
θ	0~10°	6.1°	2.51	4.9°	1.92
L	0.3~0.7	0.624	2.97	0.526	2.63
L1	1±0.2	1.048	7.49	1.013	2.32
X	Max 0.08	0.006	6.35	0.004	9.18
У	Max 0.08	0.022	6.42	0.034	3.91

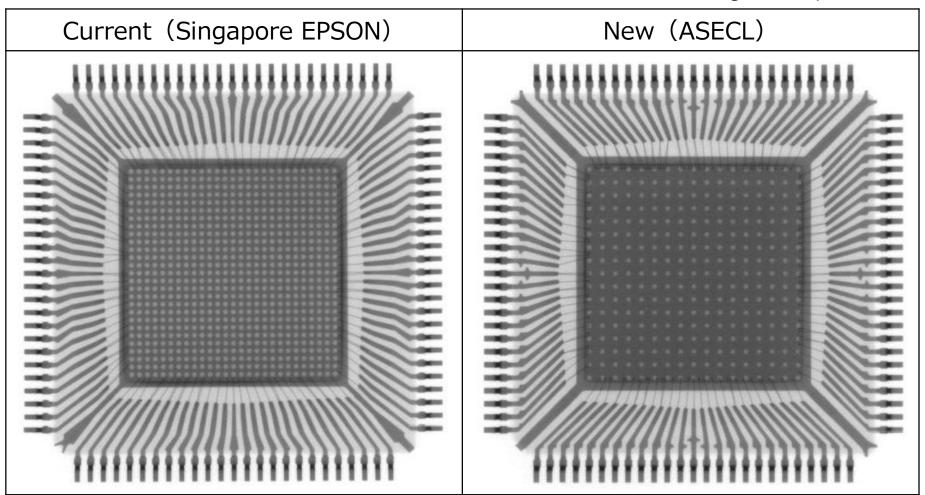
<sup>·</sup>Judged no problem, because measurement data of each dimension shows over Cpk1.67.

## **Verification: Comparison of Lead frame (X-ray photo)**



P-LQFP100-1414-0.50 (QFP15-100pin)

Reference our general product.



•Resistance to soldering heat (MSL) is same.

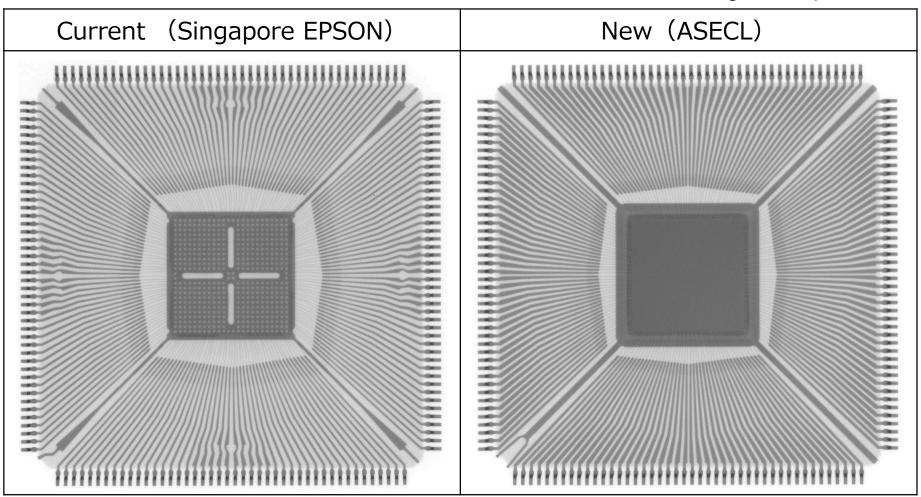
\* These are the pictures of Epson's general product for reference.

## **Verification: Comparison of Lead frame (X-ray photo)**



P-LQFP176-2424-0.50 (QFP21-176pin)

Reference our general product.



•Resistance to soldering heat (MSL) is same.

\* These are the pictures of Epson's general product for reference.

# **Summary of Verification Results**



- ·Lead frame
  - Material, External dimension: no change Lead strength and Solderability: equal to current parts
- Mold Compound Material
   Resistance to soldering heat, Reliability: equal to current parts
   Flammability (UL-94 V-0), Halogen Free compliance: no change
- •IC Chip Thickness
  Change of IC chip thickness has no influence to IC chip itself.
- Conclusion

We judged that there was no concern about new parts, because any problems were not found in our evaluation. We also refer to the fact that our subcontractor has produced over 1000Mpcs in this condition as their standard since 2009.

-> You can take the EC parts in your production by current handling way without any adjustment.

## **Appendix: Outline of our subcontractor**



# ASE Group Chung-Li (ASECL)

http://www.asecl.aseglobal.com/

(ASE; Advanced Semiconductor Engineering, Inc.)

Address	550,Chung-Hwa Road Section 1 Chung-Li, 320, Taiwan, R.O.C			
Site area	6.4ha			
Business offerings	IC package Packaged IC test IC package material (Flip-chip package substrates)			
Quality systems	ISO9001:2015 August 2017 (Org. Jul. 2003) IATF16949:2016 August 2017 (Org. Jul. 2003) ISO1401:2016 November 2018 (Org. Nov. 2002)			
	<ul><li>1999 M&amp;A Plant by Motorola Inc.</li><li>2003 QFP production start</li><li>2004 BGA production start</li></ul>			
Other	W/W Number One OSAT(Outsourced Semiconductor Assembly & Test) company. Sales: ASE total NT\$240.4B (US\$7.9B) Packaging service NT\$126.2B (US\$4.2B) [2017 ASE IR Report]			

## **Appendix: The subcontractor location**

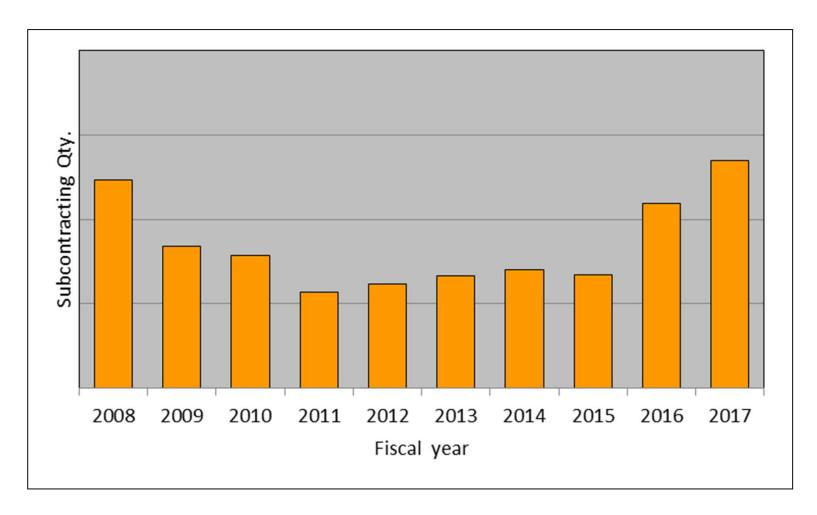


#### <Location of ASECL>



## **Appendix: Volume of Business for Epson**





Epson started subcontracting production to ASECL from CY2003. The average of our volume of business was over 17Mpcs per year in the last ten years.

